

9SINPRO

SBU31 series

The SBU31 series of AC/DC switching mode power supplies provide 30 Watts of continuous output power. All supplies are UL 94V-1 min compliant. All models meet FCC Part-15 class B and CISPR-22 class B emission Limits and are designed to comply with UL/c-UL,TUV/Bauart and CE marking conformity assessment. All units are 100% burned in and tested.

> RoHS₂ 2011/65/EU

30W Open Frame Power Supply for General Purpose

FEATURES:

- * Wide Operating Voltage 90 to 264 VAC,47 to 63 Hz
- * Internal EMI filter
- * Input Surge Current, Over Voltage and Over Load protection
- * Single Output
- * Class I system
- * 3 year warranty

APPLICATIONS:

- * Monitor
- * Industrial PC
- * Set-top box
- * AV equipment
- * CCD recorder

GENERAL SPECIFICATION:

- * Short Circuit Protection: Auto Recovery
- * Cooling: Free Air Convection
- * Flammability Rating: UL94V-1
- * Protection Classes: Class I
- * Safety: UL 60950-1:2nd Edition, CSA C22.2 No.60950-1-07 IEC 60950-1:2005/A2:2013, EN 60950-1:2006/A2:2013



APPROVALS:

c**¶**usC€CB ♣

Electrical Characteristics:

Symbol	Characteristic	Condition	Min.	Тур.	Max.	Unit
Vins	Safety Approval Input Voltage Range	Safety Approval & Specification in Label	100		240	VAC
Vin	Input Operate Voltage Range	Detail to see Fig.1	90		264	VAC
Fi	Input Frequency	Sine wave	47		63	Hz
Po	Output Power Range	See Rating Chart			30	W
Iil	Low Line Input Current	Full Load, Vin=100VAC		0.6		Α
Iih	High Line Input Current	Full Load, Vin=240VAC		0.25		Α
Irl	Low Line Input Inrush Current	Full Load, 25°C, Cool start, Vin=100VAC			18	Α
Irh	High Line Input Inrush Current	Full Load, 25°C, Cool start, Vin=240VAC			43	Α
Ik	Safety Ground Leakage Current	Vin=240VAC, Fi=60Hz			0.75	mA
η	Efficiency	Full Load, Vin=230VAC, Detail to see Rating Chart	See Rating Cha		ng Char	·t
△Voi	Line Regulation	Full Load, Vin=100~120VAC	0.5		1	%
$\triangle VoL$	Load Regulation	Vin=230VAC, 10~90% Load Change at Condition	3		5	%
OVP	Over Voltage Protection	Over Voltage Protection	112		132	%
OLP	Over Load Protection	Recovers automatically after fault condition is removed	110		150	%
ttr	Time of Transient Response	Full Load, Vin=110VAC			4	ms
thu	Hold-Up Time	Full Load, Vin=100VAC	See Rating Chart		't	
ts	Start-up time	Full Load, Vin=100~240VAC			2	S
Tc	Temperature Coefficient	Full load, Vin=100~240VAC			±0.04	%/°C
HV	Dielectric Withstanding Voltage (P-S)	Primary to Secondary			4242	VDC
Vpg	Dielectric Withstanding Voltage (P-G)	Primary to PE			2121	VDC
EMI	EMC Emission	Compliance to EN55022 (CISPR22)			В	Class

Environmental:

Environmental.									
Symbol	Characteristic	Condition	Min.	Тур.	Max.	Unit			
То	Operating Temperature	Detail to see Fig.2 (Derate linearly from 100% load at 40°C to 50% load at 70°C)	0		70	°C			
Ts	Storage Temperature	10 ~ 95% RH	-40		85	°C			
Но	Operating Humidity	non-condensing	0		95%	RH			
Hs	Storage Humidity		0		95%	RH			
ESDa	Electro Static Discharge	Air Discharge, IEC61000-4-2			8	kV			
ESDc	Electro Static Discharge	Contact Discharge, IEC61000-4-2			4	kV			
MTBF	Mean Time Between Failure	Operating Temperature at 25°C, Calculated per MIL-HDBK-217F	100k			h			
ELEV	Operating Altitude (Elevation)	All condition			3000	m			
VBR	Vibration	10 ~ 500Hz, 10min./1cycle, 60min. each along X, Y, Z axes			5	G			
Vsl	Surge Voltage	Line-Neutral			1	kV			
Vsg	Surge Voltage	Line-PE & Neutral-PE			2	kV			

General

9SINPRO

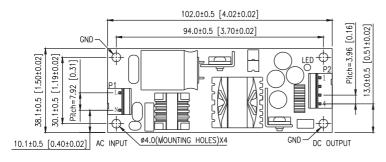
SBU31 series

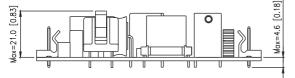
V1

SPECIFICATION NOTE :

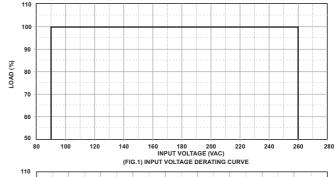
- 1. Output can provide up to peak load when the power supply starts up. Continuous staying in more than rated load is not allowed.
- 2. At factory, in 60% rated load condition, each output is checked to be within voltage accuracy.
- 3. Line regulation is defined by changing $\pm 10\%$ of input voltage from nominal line at rated load.
- 4. Load regulation is defined by changing $\pm 40\%$ of measured output load from 60% rated load.
- Ripple & noise is measured by using 20MHz bandwidth limited oscilloscope and terminated each output with a 0.47uF capacitor at rated load and nominal line.
- Hold up time is measured from the end of the last charging pulse to the time which the main output drops down to low limit of main output at rated load and nominal line.
- 7. Efficiency is measured at rated load, and nominal line.

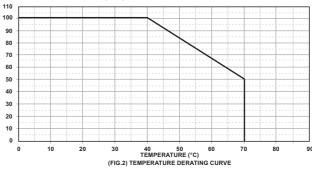
MECHANICAL DIMENSIONS: (UNIT: mm)





30W Open Frame Power Supply for General Purpose





PACKING:

- 1. Dimensions are shown in mm.
- 2. Weight: 85gs approx.
- 3. Input connector mates with Molex housing 09-50-3031 and Molex 2478 series crimp terminal.
- Output connector mates with Molex housing 09-50-3041 and Molex 2478 series crimp terminal.

PIN CHART

MODEL PIN	1	2	3	4
SBU31-1XX	OUT	OUT	RTN	RTN

Rating Chart:

······································											
MODEL NO.	Setting Voltage Range (Factory setting, can't be adjusted)			Output Current (Based on the output volt.)		Ripple & Noise	Total Regulation	Typ. Efficiency	Typ. No Load Consumption	Hold-Up Time	Protection I
	min	max (VDC)	min (A)	max (A)	Maximum Output Power	(mVp-p)	ion (%)	(%)	(W)	(ms)	Mode
	(VDC)				(W)						
SBU31-102	5.0	6.0	3.33	4.00	20	60	±5	78	0.3	12	Hiccup
SBU31-103	6.0	8.0	2.87	3.83	23	80	±5	78	0.3	12	Hiccup
SBU31-104	8.0	11.0	2.45	3.38	27	100	±5	84	0.3	12	Hiccup
SBU31-105	11.0	13.0	2.30	2.73	30	150	±5	85	0.3	12	Hiccup
SBU31-106	13.0	16.0	1.88	2.30	30	150	±5	85	0.3	12	Hiccup
SBU31-107	16.0	21.0	1.43	1.88	30	200	±5	85	0.3	12	Hiccup
SBU31-108	21.0	27.0	1.11	1.43	30	200	±3	85	0.3	12	Hiccup
SBU31-109	27.0	33.0	0.91	1.11	30	250	±3	85	0.3	12	Hiccup
SBU31-110	33.0	40.0	0.75	0.91	30	250	±3	85	0.3	12	Hiccup
SBU31-111	40.0	48.0	0.62	0.75	30	300	±3	85	0.3	12	Hiccup